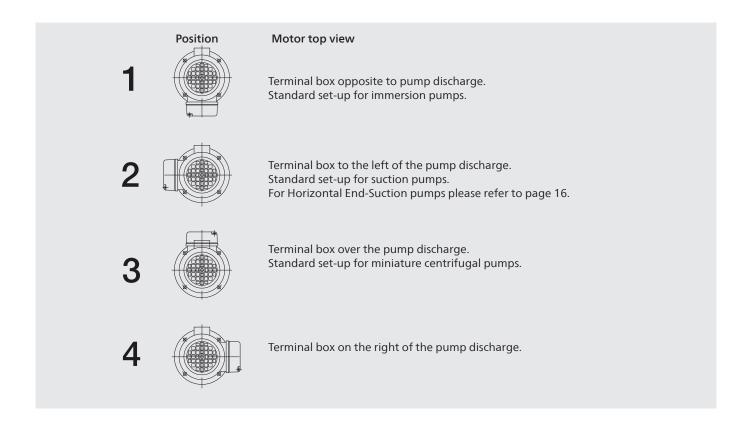
Technical Information Mechanical Features



Terminal Box Position acc. to EN 12157

In accordance with EN 12157 the terminal box is positioned above the outlet on immersion and suction pumps: Position 1 is the standard design for immersion pumps, position 2 for suction pumps, and position 3 for miniature centrifugal pumps. If a non-standard position is required, please provide details when ordering.



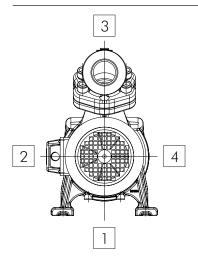
Lacquering

StandardRAL 9005Upon requestOther colors and unpainted or primed available on request.

Technical Information

Mechanical Features

Horizontal End-Suction Pumps – Terminal box and foot location



Location	Series SBA, SBG and SBF	
	Terminal box location	Foot location
1	-	Standard
2	Standard	•
3		-
4	•	•

• available

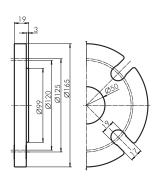
available upon request

not available

Attention:

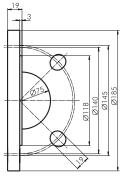
Terminal box location and foot location cannot be facing in the same direction!

Horizontal End-Suction Pumps – Suction port



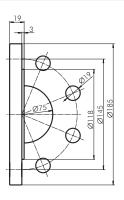
DN50, 4 hole flange connection size 140

DN50, 4 hole flange connection, is equivalent to ASME B16.1-2005 Class 25 Flange NPS 2 and JIS B 2239:2004 10K A50

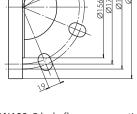


DN65, 4 hole flange connection sizes 400, 550, 600 sizes 650, 850, 1150, 800, 900, 1300

DN65, 4 hole flange connection, is equivalent to ASME B16.1-2005 Class 25 Flange NPS 2 1/2 and JIS B 2239:2004 10K A65

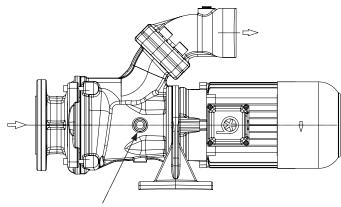


DN65, 8 hole flange connection sizes 850, 1150, 1100, 1300 Available upon request



DN100, 8 hole flange connection sizes 1350, 1550, 1850 sizes 1600, 1700, 2000

Dry-running Version (-GD)



Monitoring window for models with second mechanical seal (-GD)

For single-stage pumps, a second mechanical seal is available for unlimited dry-running. By utilizing an additional oil reservoir, continuous lubrication of the mechanical seal can be assured, which in turn allows dry-running of the pump.

The oil level within the reservoir can be monitored through an integrated monitoring window.

Technical Information

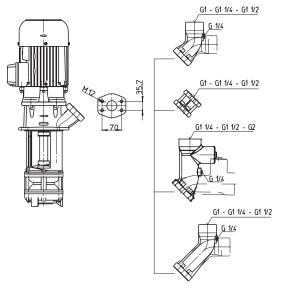
Mechanical Features

Brinkmann Pumps with SAE flanges or 45 degree flanges

Most Brinkmann pumps with motors larger than 0.5 kW are equipped with the user friendly SAE flange or 45 degree flange connection which allows for either vertical or horizontal pipe connection. Each SAE flange or 45 degree flange is equipped with an additional G ¼ pressure gauge connection.

For optimized chip transport and to avoid chip blockages inside the pumps, all flow is directed in long soft turns. All flanges are designed in a way that any cross section diameter changes down stream are always increasing never decreasing in order to prevent bottle necks inside the pump.

Small pump body (Ø 140 mm)



SAE flange G1, G1¼, G1½, G2

Standard as shown on data sheets. Fully interchangeable. Upon request also available for **TC** and **TH** pumps.

SAE Extension Port

This extension port is available upon request for all pumps which are featuring an SAE flange.

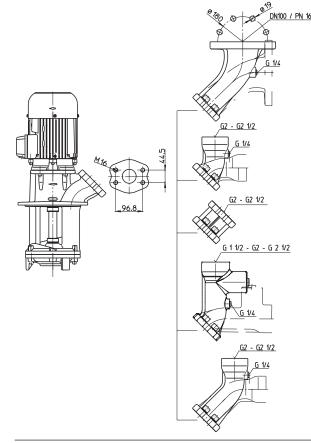
Regulating Valve for SAE flange G1, G1¼, G1½, G2

This regulating valve allows to adjust the flow rate of the pump even during regular operation. This valve has no complete shut off function. An additional check valve is available upon request.

SAE flange G1, G1¼, G1½, G2

Standard for motors larger than 11 kW and for standard motors.

Large pump body (≥ Ø 200 mm)



DN100 / PN 16 Flange DN100/PN16

This flange is available upon request for all pumps with larger pump body which are featuring a 45 degree flange.

45 degree flange G2, G2½

Standard as shown on data sheets.

G 2 is available upon request instead of the G 2 1/2 without surcharge.

Extension Port for 45 degree flange

This extension port is available upon request for all pumps which are featuring a 45 degree flange.

Regulating Valve for 45 degree flange G1¹/₂, G2, G2¹/₂

This regulating valve allows to adjust the flow rate of the pump even during regular operation. This valve has no complete shut off function.

Extended 45 degree flange G2, G2¹⁄₂

Standard for motors larger than 11 kW and for standard motors.